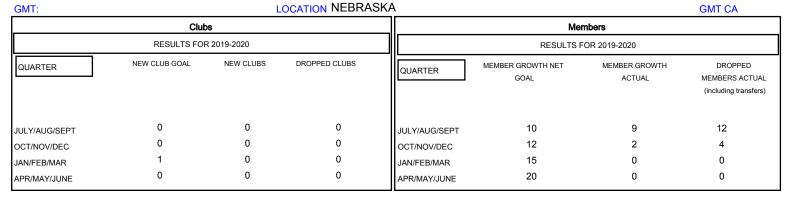
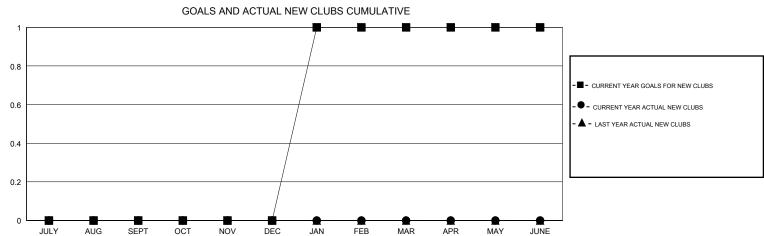
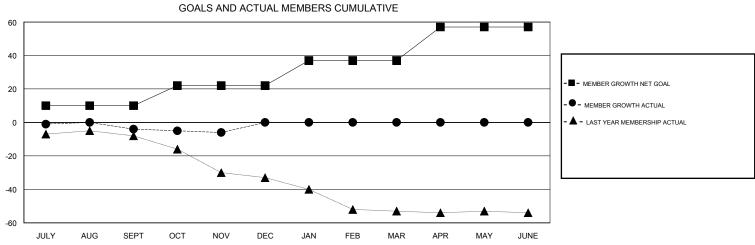
## MONTHLY MEMBERSHIP PROGRESS REPORT

District 38 L







DROPPED CLUBS: 0  DROPPED MEMBERS	9 CLUBS OF 38 ADDED 1 OR MORE NEW MEMBERS	GENDER DISTRIBUTION  MALE 630 (74.82%)  FEMALE 212 (25.18%)	
DECEASED 2	CLICK HERE FOR CUMULATIVE	TOTAL FAMILY UNIT MEMBERS	194
CLUB CANCELLED 0	MEMBERSHIP DATA	FAMILY MEMBERS PAYING HALF	98
OTHER 14		DUES	
TOTAL 16			

Results as of: 11/30/2019